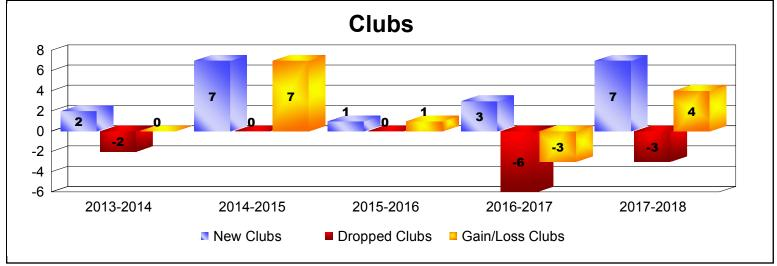
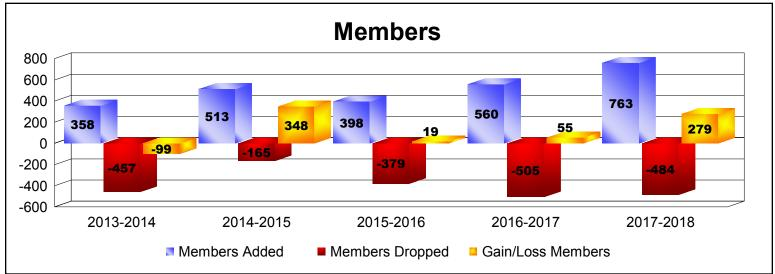
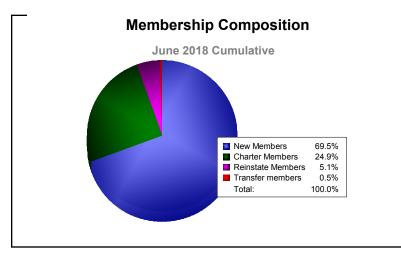
District 320 A

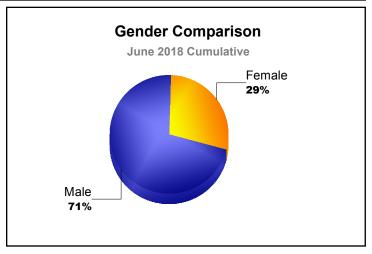
As of June 2018 Cumulative

| Year | New Clubs | Dropped Clubs | Gain/ Loss Clubs | New Members | Charter Members | Reinstate Members | Transfer Members | Total Member Added | Total Members Dropped | Gain/ Loss Members |
|-----------|--------------|------------------|------------------------|----------------|--------------------|----------------------|---------------------|--------------------------|-----------------------------|--------------------------|
| 2013-2014 | 2 | -2 | 0 | 266 | 52 | 34 | 6 | 358 | -457 | -99 |
| 2014-2015 | 7 | 0 | 7 | 303 | 178 | 28 | 4 | 513 | -165 | 348 |
| 2015-2016 | 1 | 0 | 1 | 309 | 33 | 51 | 5 | 398 | -379 | 19 |
| 2016-2017 | 3 | -6 | -3 | 429 | 89 | 40 | 2 | 560 | -505 | 55 |
| 2017-2018 | 7 | -3 | 4 | 530 | 190 | 39 | 4 | 763 | -484 | 279 |
| Average | 4 | -2 | 2 | 367 | 108 | 38 | 4 | 518 | -398 | 120 |









MBR0065 Page 1 of 1 8/27/2018 9:25:39AM